





Contents

		Vocabulary	Grammar	Reading	
	Let's Get Started!	Activities	Present simple	Student profiles	
	(pp. 4-9)	Personal possessions	Question tags	An article about the smallest town in	
			Possessive adjectives/pronouns	the world	
			Prepositions of movement		
1	Schools Around the World	School facilities	Present simple, present continuous	A story: Where's the Science Lab?	
	(pp. 10-23)	After-school activities	-ing form and infinitive	Short notices for school facilities	
		And school delivines	ing form and initiality	Short texts about school life	
				A Q & A article about schools in Japan	
7	That's Entertainment!	Theatre	Past continuous, past simple	A story: The Director's Dream!	
_	(pp. 24-37)	Films/TV programmes	used to	A poster advertising a school play	
	▶ Wonder Tales 1 (pp. 38-39)				
2	Homes Around the World	Types of houses	Comparatives/superlatives	A story: The Dream House!	
U	(pp. 40-53)		as + adjective + as	An article about homes around the	
		Chores	too/enough	world	
1	Sports Challenge	Extreme and	Present perfect with already,	A story: A Weekend of Adventure!	
4	(pp. 54-67)	traditional sports	yet, just, ever and never	A poster about pool rules	
		Sports equipment			
	Explore the World 1 (pp. 68-69)				
5	Extreme Earth	Natural disasters	Zero conditional	A story: The Big Bang!	
U	(pp. 70-83)	Survival kit	must/mustn't, may	A project about disaster plans for an	
,				earthquake	
6	Happy Helpers!	Charities	be going to	A story: Charity week!	
	(pp. 84-97)	Ambitions	will	A project about someone's future	
				ambitions	
_	Wonder Tales 2 (pp. 98-99)				
	Go Shopping (pp. 100-113)	Shops	Indefinite pronouns	A story: Shop, Shop, Shop!	
	(pp. 100-113)	Products	First conditional	An article about open-air markets around the world	
				around the world	
2	Our Amazing World!	Monuments	The passive (present simple)	A story: Do it yourself!	
U	(pp. 114-127)	Materials	The passive (past simple)	An article about the Taj Mahal	
	Explore the World 2 (pp. 128-129) Presen	Itation Skills (pp. 130-133)	Explore Vocabulary (pp. 134-142)	
	Explore life World 2 (pp. 120-12)	riesen	напон экшэ (рр. 130-133)	Explore vocabulary (pp. 134-142)	











Listening	Speaking	Writing	Project	CLIL	Sounds and Words
Short conversations about daily routines A monologue with instructions	-	A student profile	-	-	_
Short conversations about after-school activities A conversation about after-school clubs	Giving directions	A blog entry about after-school activities	Schools in my country (Geography)	Dos and Don'ts in the ICT Room <i>(ICT)</i>	/s/ sound spellings place class course
A conversation about jobs famous actors used to do A conversation about a school play	Buying a ticket	An email reviewing a film	A poster about a play (English)	Sound Effects (<i>Drama</i>)	Adjective endings: -ing, -al interesting magical
A description of a picture A presentation of a perfect house	Offering help	An email about your new home	Different houses from around the world (Geography)	Maps (Geography)	International Words in English taxi bungalow sushi karate ballet pizza igloo
A conversation about a scuba diving experience A monologue about gym rules	Inviting - Accepting/ Refusing	A survey about sports	Safety rules for a sport <i>(PE)</i>	Friction (Science)	Person suffixes: -er, -or and -ist golfer actor artist
A talk on how to stay safe when there is a natural disaster Guidelines on surviving in a desert	Making an emergency phone call	An email about a natural disaster	A disaster plan for a natural disaster (PSHE)	The Titanic (History)	Words within words earth – ear forest – rest
An interview about a charity event A presentation about Zach Bonner	Finding ways to raise money	An email about organising a charity event	My future ambition <i>(PSHE)</i>	All Different - All Equal! (PSHE)	/eə/ sound spellings care fair wear
Short conversations about people and their shopping A telephone conversation about visiting Morocco	Buying a present for a friend	A product review	Open-air markets in my country (Geography)	Counting Money (Maths)	Homophones cheque – check
A conversation about famous artists and their favourite materials A presentation of two famous landmarks	Asking for information	A holiday email to a friend	Ancient wonders (History)	3D Art (Art)	Silent Letters temple badge autumn night
Explore Grammar (pp. 143-151)	Irregular Verb	s (p. 152)			

: Internet research

Promoting respect/responsibility



Schools Around the World









Explore this!

Can your pencils g**row** into plants and herbs





Exploring Language

1 Look at the pictures. Which school looks more like your school? Why? What do you do on a typical school day?

Vocabulary School facilities

Listen and repeat the words. What facilities are there in your school? Where do you put your personal belongings? Where do teachers take their break?



Read the notices. Match them with the school facilities.













In groups, design notices for these school facilities.

Science lab Library **Music room** Drama room



Where's the Science Lab?





Reading

- Right! I'm lost. Don't worry!
- Is it clear? I guess so.

1 If Listen and read. What is Mr Tanaka looking for?

Mr Tanaka: Hi, kids. I'm the new Science teacher, Mr

Tanaka. Do you know where the Science

lab is?

Tara: Hello, sir! Of course! Go straight down the

corridor and turn left at the Art room. The

Science lab is next to the library.

Mr Tanaka: Right! Thank you!

Carlos: No, Sir! Not RIGHT, LEFT!

Mr Tanaka: Yes, yes. Sorry! I mean, I understand!

Five minutes later ...

Mr Tanaka: Excuse me! I'm looking for the Science lab,

but I think I'm lost.

Cody: Don't worry! It's very close.

Mr Tanaka: OK. How do I get there?

Cody: Well, keep walking, then turn left at the

nurse's office, and turn left again, then turn right at the gym, and then straight! Is it clear?

Mr Tanaka: Oh, dear ... I guess so ...

A few minutes later ...

Mr Tanaka: This isn't the Science lab! I don't believe it!

Elsa: Hello! Are you OK?

Mr Tanaka: I'm looking for the Science lab and I'm

totally lost!

Elsa: Don't worry! I can show you. Let's go together!

Mr Tanaka: That's great! Thank you so much!

2 Read again and put a tick (\checkmark) or a cross (x).

L	Mr Tanaka is the new Science teacher.
2	The Science lab is next to the Music room.

- **3** Mr Tanaka should turn left at the gym.
- 4 Elsa shows Mr Tanaka where the Science lab is.



- 3 Look at the Talk Time phrases again. Tell your partner which means ...
 - 1 I'm in the wrong place.
 - 2 I think so.
 - 3 I've got it!
 - 4 Don't panic!
 - **5** Have you got all that?
- Can you say these phrases in your language?

Present simple, present continuous

I **usually have** lunch in the school canteen, but **today** I'm having lunch in the playground.



• Find examples of the present simple and the present continuous in the story on p. 12.

4	Read the interview. Put the verbs in brackets	S
	in the correct tense.	

Reporter: Hello, Boris. Tell me about your school.

Boris: I 1) go (go) to the Vittra Telefonplan School

in Stockholm, Sweden.

Reporter: What 2) _____(you/like)

about your school?

Boris: Well, we **3)** ______(not/sit) in a

classroom all day. We 4) ______(study) in different areas and we usually

5) _____ (use) our laptops.

Reporter: Which subjects 6) _____ (you/do)?

Boris: We 7) _____ (do) all the

normal school subjects, as well as interesting

projects. Right now, I 8) _____(do)

a Science project about plants.

Reporter: Which class are you in?

Boris: I'm not in a class. I often 9)

(work) on my own and sometimes in a group.

Today I 10) _____ (work) with my

friend, Lucas.

Reporter: What about your teachers?

Boris: They're great! They always 11)

(help) us when we need it, but they also

12) _____ **(give)** us time to do things

on our own.

Reporter: That sounds good.

Boris: It is! | 13) _____ (love) my school!

Every morning, I 14) _____

(get up) with a big smile on my face!

6 Put the adverbs in brackets in the correct place.

- 1 She is late for school. (never)
- 2 My brother uses the printer in the ICT room. (often)
- 3 Mrs Parker gives extra homework for the weekend. (always)
- 4 I walk to school if I have the time. (sometimes)
- 5 Mr Elliott is willing to help his students. (always)

7 If In groups, choose a word from the grid and make a sentence.

today	now	usually
does	do	is
never	often	are

ROLE PLAY: Take roles and act out a similar interview about your school.





Exploring Language

Vocabulary After-school activities

1 1 Read and circle. Then listen and check.



have /do Arts and Crafts



play / write
for the school newspaper



sing / do
in the school choir



create / write animations



have / sing
Drama class



do / make experiments



practise / have a sport



create / play
in the school orchestra

2 Which of these after-school activities can you do at your school? Which ones do you take part in?

Speaking

Where do you usually do the after-school activities in Ex. 1? Look and make sentences.



Art room



Music room



Drama room



Library



1 I usually do Arts and Crafts in the Art room.





-ing form and infinitive

I enjoy doing experiments.

I'm interested in creating animations.

I don't mind having Drama classes.

I want to write for the school newspaper.

Say two after-school activities that you enjoy doing.



Read and underline the correct verb form. PRESTON PRIMARY SCHOOL

A Join the school choir

Do you enjoy 1) singing/to sing and

2) making/to make friends? Then come and sing with us in the school choir. We practise in the Music room every Tuesday and Thursday at 4 pm.



B Athletics team tryouts

Do you want **3)** exercising/to exercise and have fun? Then how about **4)** trying/to try out for the school athletics team?

When: this Saturday at 11 am
Where: in the school playground

C New! Create your own animations

Are you interested in **5) creating/to create** animated cartoons?

Then you need **6) signing/to sign** up for Mr Miller's animation lessons!

Classes take place every Wednesday at 3 pm in the ICT room.

D Lots of laughs with Arts & Crafts

Join Ms Magee on Mondays after school and create beautiful art! We love 7) making/to make a mess, so wear old clothes that you don't mind 8) getting/to get dirty! Sign up today!



Listening

6 **11** Listen and complete the table.

		Not	
	Interested in	interested in	Free on
Paula	playing sports and doing 1) athletics	Science	Mondays
Daniella	2)	-	Saturdays
Eric	3) and computers	-	Tuesdays and 4)
Simon	doing something creative	5) doing	Wednesdays

Which after-school activities in Ex. 5 should Paula, Daniella, Eric and Simon do? Why? Tell the class.

Read and choose. Do you know any other school idioms?

Learn by heart.

- 1 Learn very easily.
- **2** Say without looking at a book.
- ROLE PLAY: In pairs, take roles and act out the dialogue.
 - A: Hi, Nina!
 - **B:** Hi, Roy!
 - A: What after-school club do you go to?
 - **B**: I go to

Listening and Speaking

- 1 If Listen and answer the questions.
 - What after-school club does Nina go to?
 - 2 When do they meet?
 - **3** Where do they meet?
 - 4 What activities do they do?
 - 5 What are they doing this week?



Reading

Look at the texts and say what type each one is.



Becky?

1 Where is 2 Where's the new football stadium?

3 When is the school

play?

4 When do you have **Music class?**



of made 8 pm



MUSIC

ART 10:15 **ENGLISH** 11:20 **MATHS** 13:10 **HISTORY** 14:20




From: carlz@bmail.com To: david25@bmail.com Subject: Football final

Dear David, 🔴 🔴 📵



The football final is at the new stadium on King Street. Do you want to come with me and my dad? Let me know.

Carl



Reading and Writing

- 4 ?! Read and complete the gaps in the text with questions a-e. Then listen and check your answers.
 - **a** Do they play any playground games?
 - **b** When do children in Japan start primary school?
 - c What do they do after school?
 - **d** How do children in Japan help their school community?
 - e What subjects do they study?



5 Use the questions in Ex. 4 and tell the class about schools in your country.

Project

In groups, do a project or make a PowerPoint® presentation about schools in your country. Present it to the class.



- Q: 1) When do children in Japan start primary school?
- A: Children in Japan start school when they are six. There are 30 to 40 children in a typical primary school class.
- Q: 2)
- A: They study Japanese, Maths, Social Studies,
 Science, Music, PE and Home Economics
 (cooking and sewing). Each lesson lasts about
 45 minutes.
- Q: 3)_
- A: There are teams of children
 who help out with certain
 activities. At lunchtime, the
 children take turns to serve
 each other food. Children also
 clean the classrooms and other
 areas of the school.



- A: During break time, children enjoy playing games in the playground. One of their favourite games is dodgeball.
- Q: 5)
- **A:** After school, children can take part in a lot of activities, like football, judo, tennis, arts and crafts or singing in the school choir.

Children in Japan like working hard and playing hard.

They all enjoy their school day!



Talking Point

Giving Directions *

1 1 Listen and read. Where does Rob need to go?

Fiona: Hi, Rob! How's your first day at school?

Rob: Oh, hi, Fiona. It's OK, but this school is

bigger than my old school, so I keep getting lost all the time.

Can you help me?

Fiona: Sure! What's your next lesson?

Rob: It's ICT in the ICT room.

Fiona: OK. That's easy. Go down this corridor

and turn left at the nurse's office. Then walk past the canteen. The ICT room is

on your left.

Rob: Thanks, Fiona! Hey! Do you want to meet


for lunch in the canteen?

Fiona: Sounds great. See you there!

2 Read the dialogue again. Which room is the ICT room? A or B?



ROLE PLAY: Imagine you are a new student at Fiona's school. Take roles and act out a dialogue similar to Ex. 1. Use the map in Ex. 2 and the phrases in the *Useful Language* box.



Nurse's

Giving directionsWalk along/past

-
 Go up/down/
- straight
- Turn left/right.
- The ... is on your left/on your right/in front of you.

Writing: a blog entry about after-school activities

1 Listen and read. What is Kate's blog post about?

Q CI IN

mail

about

info

video

news

more



Hi, guys. Today I want to talk about my favourite after-school activity. I enjoy reading books and I'm really good at writing. That's why I write articles for the school newspaper.

What about you? What's your favourite after-school activity?

Kate

Comments









I love playing sports like tennis or volleyball. It's a great way to exercise. It's lots of fun, too! I play for the school football team. Why don't you try it, too?

Posted by Manuel, Spain



There are lots of activities students can do after school. Many of my friends are in the Science Club because they like doing experiments. What I love most is singing. That's why I joined the school choir. We meet every Monday. I'd also like to join the Art Club, but I haven't got time.

Posted by Susan, UK



I'm really interested in acting and I want to be an actor when I grow up. That's why I am a member of the school Drama Club. At the end of the year, we put on a play in the main hall at our school.

w up. Like

Posted by Eric, Canada

Read and match to make sentences.

- 1 c Kate enjoys
- a to join the Art Club.

- |2| |1
- Manuel loves
- **b** acting.

- 3 | 5
- Susan would like
- c reading books.

- 4
- Eric is interested in
- **d** playing sports.
- 3 Over to you: Read and decide which after-school activity you would join.
 - 1 You like reading fairy tales and you're very good at writing essays.
 - 2 You love craft projects, especially pottery.
 - **3** You play the guitar and you want to be a musician one day.

Portfolio

4 Write your comment on Kate's blog.



1 CLIL



1 1 Listen and read. What symbol appears when a website is safe? Say.

DOS AND DON'TS IN THE ICT ROOM

1 Create a strong password and keep it secret.

All students need a password to use a school computer. The password needs to be easy for you to remember, but difficult for others to guess. **Remember!** Never share your password with anyone and do not write it down anywhere.

2 Do not share your personal information online.

Just like your password, never share your personal information online. This includes your name and surname, your birthday, your address, your telephone number and photos of you and your family.

3 Do not visit websites that aren't safe.

Students should only visit safe websites. To make sure the website is safe, look for a green padlock symbol () next to the web address.

4 Ask for permission before you print anything.

Students can use the school printer, but only after they ask their teacher for permission.

5 Sign out of your account before you switch off your computer.

Other students use these computers, too.

Make sure that they can't use your account.

Sign out and switch off the computer when you are done.



- 1 A password needs to be easy / difficult for you to remember.
- **2 Share / Don't share** your personal information online.

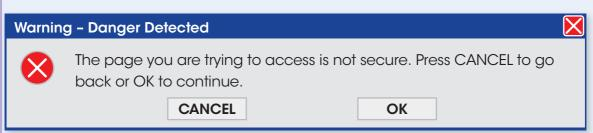
- 3 You can see the padlock symbol next to / above the web address.
- 4 Students need to sign in / out before they leave.



3 In the ICT ROOM! Read and choose the correct answer.

-1

David is searching for information about schools in France. He finds a list of sites and clicks on one. Suddenly, a message pops up on his screen. It reads:



What should David do?

- A Press CANCEL and try to find a secure site.
- **B** Press OK and continue to the site.
- 2 David needs to create a password to log in to his school computer account. The teacher gave him the following instructions:

School Computer Password

Your password needs to have 8 characters, including letters (Aa), numbers (1, 2, 3) and symbols (!, @, #).



- A David193
- **B** DaPro#1!



- 2 David needs to print his History project, but the teacher isn't there. What should he do?
 - **A** He should wait and ask for permission when the teacher comes back.
 - **B** He doesn't need to wait for the teacher. It should be OK his project is only 4 pages.
- David receives an email from a person he doesn't know. The person is asking David to send him his home address. What should he do?
 - A David should send the person an email with his home address.
 - **B** David should not send the person his home address. He should tell his teacher.
- In groups, find more information about how to use a school computer safely.

 Create a poster for your ICT room. Present it to the class.

SONG Time

1 Read and complete the gaps using the words in the box. Then listen to the song and check your answers.



lives canteen
place surprise
ace team
school cool

My life is full five days a week,

The days I go to 1) school.

The playaround's great for playing game.

The playground's great for playing games, And the Science lab is **2)** _____!

School days are cool days,

The best days of our 5) ______!

There's always something happening,

Each day's a big 6) _____!

, ,	
In the school 3) ,	
Then I like meeting in the gym	
To practise with our 4)!	\
The ICT room is busy –	ركي
It's my favourite 7)!	
I'm never bored during the day,	

Because life at school is 8) _____!

- 2 How does the singer feel about school? Choose. Do you agree?
 - A School is a lot of fun!
- School is just OK!

I eat at lunchtime every day

- 3 Complete the sentences so that they are true about yourself.
 - 1 My school life is ______. 2 I'm never bored when _____. 3 I love it when _____

SOUNDS WORDS

sound spellings

The most common spellings of the /s/ sound at the end of words are:

- -ce (place)
- -ss (class)
- -se (course)

- Complete the words with -ce, -ss or -se.
 - 1 nurse 4 pre 7 fa
 - 2 addre___ 5 scien___ 8 hor__3 offi 6 fal 9 que
- 2 Can you think of more words with these endings?

i Explore 2
Extra Resources

REVIEW

Put the verbs in brackets in the correct tense. Then match the texts to the pictures.

1	We usually play (play) sports in the playground, but today we
	(practise)

in the gym.

Mum _____ (talk) to the head teacher now.

They _____ (sit) at

his desk.



4 (not/usually/go) to the nurse's office, but today I ______ (not/feel) very well.







2 Find the mistake in each sentence. Explain why it is wrong and correct it.

Harry enjoys
doing
to do Arts
and Crafts.



2
Katy doesn't
mind to clean
the classroom.



Emma wants

practising

basketball on

Sunday.



David is interested in **create** animations.



I can ...



- talk about school facilities
- talk about after-school activities
- describe what I usually do and what I'm doing now
- talk about preferences
- talk and write about schools around the world

- give and follow directions
- write a blog entry about after-school activities
- use the school computer safely
- recognise and spell words with /s/ sound spellings

in English.





EXPLORE MORE!

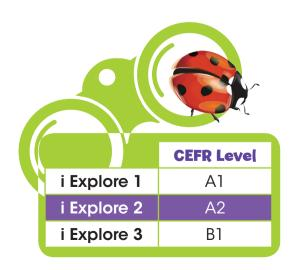
Real-life, meaningful communication through authentic texts and videos!

DISCOVER MORE!

A journey around our diverse, multi-cultural world to appreciate values such as empathy, harmony and inclusivity!

LEARN MORE!

Effective language learning through project work, collaboration and other 21st century skills (critical thinking, creativity)!





FOR STUDENTS

- Student's Book with DIGI APP
- Workbook with DIGI APP



FOR TEACHERS

- Teacher's Book with DIGI APP (Interleaved)
- Posters
- Picture & Word Flashcards (Downloadable)
- Class Audios (Downloadable)
- Teacher's Resource Materials and Tests (Downloadable)
- IWB Software (Downloadable)



